260 OVERNIGHTER®





The comfortable, upholstered V-berth offers plenty of storage, plus dedicated storage for a table. Just insert filler cushions for stretching out as much as you like.

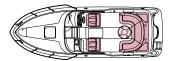
- •High-performance vinylester resin resists moisture intrusion and forms the backbone of our five-year blister warranty.
- •Concealed head with molded fiberglass liner.
- •Indirect cockpit lighting/bilge lights.
- Automatic bilge pump system.

Specifications

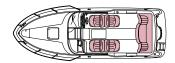
Overall length	25'6"	7.77 m
Beam	8'6"	2.59 m
Draft (stern drive down)	38"	96.5 cm
Draft (stern drive up)	23"	58.4 cm
Dry weight	5,000 lbs	2,268 kg
Fuel capacity	75 gal	283.9 L
Water capacity (optional)	10 gal	37.9 L
Dead rise	19.5°	19.5°



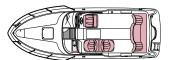
 $\overline{}$



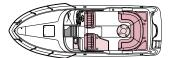
Standard Seating Plan



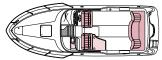
Optional Seating Plan #1



Optional Seating Plan #2



Optional Seating Plan #3



Optional Seating Plan #4

Hull and deck features Anchor Storage w/Hatch

Brass-Threaded Garboard Drain Plug Gel-Coat (Pearl) Gel-Coated Bilge Area Gel-Coated Graphics (Red, Blue, Green) Black & Gold (Tape Only) High-Performance Vinylester Resin Integral Deck Ventilation
Integral Swim Platform w/Concealed
Stainless Steel Swim Ladder
Meets Applicable USCG & ABYC Standards Navigation Lights NMMA Certification

NMMA Certification
PVC Rub Rail w/Stainless Steel Insert
Removable Stern Light
Stainless Steel Bow & Stern Eyes
Stainless Steel Bow Rail
Stainless Steel Hardware
Stainless Steel Hull Windows (4)
Stainless Steel Transom Rail

w/Integral Ski Tow Thru-Bolted Stainless Steel Cleats (6) Translucent Deck Hatch w/Locks & Screen

Cockpit features
12V Clarion* AM/FM Digital Cassette
Stereo w/4 Waterproof Speakers &
Cockpit Remote Control
Beverage Holders
Built-In Ice Chest
Chrome Sport Steering Wheel
Cockpit Side Panel Storage
Fiberglass Cockpit Liner
Floor Storage w/Hinged Fiberglass Hatch
Indirect Cockpit Lighting/Bilge Light
Injection-Molded Back-to-Back Seat Shells
Insulated Engine Compartment
Integral Armrests
Marine-Grade Vinyl (Sand or White Marine-Grade Vinyl (Sand or White w/Accent Welt) Molded Dash w/Burl Instrument Panels & Urethane Visor Rotocast Bucket Seat Shells w/Flip-Up Thigh-Rise Bolsters

Seating Plan: Circular Aft Seating w/Electrically Actuated Bilge Hatch Swivel Bucket Helm Seats w/Sliders & Vertical Adjustment on Starboard Side

<u>Snap-In Carpet Liner</u> Stainless Steel Grab Handle Ventilated Engine Compartment

Cabin features

12V Receptacle Cabin Light Concealed Head Area w/Molded Fiberglass Liner Lockable Sliding Cabin Door w/Integral Steps Mirrored Rope Locker Side Shelf Storage

Upholstered V-Berth Cushions w/Storage Below V-Berth Filler Cushions V-Berth Table w/Dedicated Storage

Windshield and canvas
Sunbrella* Bimini Top w/Interlocking Top
Extrusion, Boot & Vertical Top Storage Walk-Thru Tempered Curved Glass
Windshield w/Stainless Steel Supports Windshield Wiper (Starboard)

Technical

12V Receptacle
Audible Engine Alarms (Oil & Water)
Automatic Bilge Pump
Battery Box w/Mount
Circuit Breakers Color-Coded Wiring Compass

Custom Sea Ray® Backlit Instrumentation w/Low-Glare Blue Night Lighting: Fuel Gauge Oil Pressure Speedometer Tachometer w/Hourmeter Temperature Trim Gauge Voltmeter

Dash Dimmer Rheostat

Electric Bilge Blowers Fire Extinguisher Discharge Port Fuel Tank w/Anti-Siphon Valve & Electric Sending Unit Horn Lowrance® 3500 Depth Finder w/Transducer Power Steering Power Tilt & Trim Remote Oil Filter Shift & Throttle Lever w/Trim Switch & Ignition Cutout Switch Stainless Steel Propeller Switch Panel w/Illuminated Rockers Tilt Steering

Standard engine 7.4L MPI Bravo® I MCM Stern Drive (310 hp - 231 kW)

Options/Accessories

OPTIONAL ENGINES OPTIONAL ENGINES
Gasoline Stern Drives:
7.4L MPI Bravo® III MCM
(310 hp - 231 kW)
454 Magnum® MPI Bravo® I MCM
w/Corsa™ Exhaust System
(385 hp - 287 kW)

Optional Seating Plan #1: Adjustable Back-to-Back Lounger Seats w/Fiberglass Storage Bases Aft Jump Seats (Forms Sun Pad) Hinged Fiberglass Motorbox & Aft Seating Unit w/Gas-Assist Lifts

Optional Seating Plan #2: Adjustable Back-to-Back Lounger Seat w/Fiberglass Storage Base (Port) Aft Jump Seats (Forms Sun Pad) Hinged Fiberglass Motorbox & Aft Seating Unit w/Gas-Assist Lifts Swivel Bucket Helm Seat w/Slider & Vertical Adjustment on Starboard Side

Optional Seating Plan #3: Circular Aft Seating w/Electrically Actuated Bilge Hatch Custom Double Helm Seat w/Flip-Up Thigh-Rise w/Fiberglass Storage Bases (Port & Starboard)

Optional Seating Plan #4: Optional Seating (1811) #4.
Aft Jump Seats (Forms Sun Pad)
Custom Double Helm Seat w/Flip-Up
Thigh-Rise w/Fiberglass Storage Bases (Port & Starboard) Hinged Fiberglass Motorbox & Aft Seating Unit w/Gas-Assist Lifts

Bimini Canvas Package: Aft Curtain Canvas Storage Bag Front Curtains Side Curtains

Camper Canvas Package: Bimini Front Curtains Camper Aft Curtain Camper Top & Boot Canvas Storage Bag Side Curtains

Individual Options: 12V Refrigerator/Dual Battery Switch w/2nd Battery Tray (Available w/Optional Seating Plans #3 & #4) Additional Swim Platform Battery On/Off Switch Cockpit Cover Cockpit Table Cockpit Table & Sun Pad Filler Cushions (Available w/Standard Seating Plan & Optional Plan #3) Dual Battery Switch w/2nd Battery Tray Halon System Hatch Cover (20 x 20) Hydraulic Trim Tabs Portable Head Pressure Water System w/10-Gallon Water Tank (Wet Bar & Transom Shower) Pump-Out Head Single CD Player Transom Trailer Trim Switch

CE Option











Sea Ray Boats, Inc., 2600 Sea Ray Blvd., Knoxville, TN 37914. For information call 1-800-SRBOATS or fax 1-314-213-7878. Note: Not all accessories shown in pictures or described herein are standard equipment or even available as options. Options and features are subject to change without notice. Not all model year boats may contain all the features or meet the specifications described herein. Confirm availability of all accessories and equipment with an authorized Sea Ray dealer prior to purchase. Printed in the U.S.A. July 1999 © Sea Ray Boats, Inc. MRP #1330976