

FEATURES

- · Limited lifetime warranty on hull and deck
- Mercury Installation Quality Certification standard 2-year limited engine warranty
- Standard SmartCraft[™] Diagnostics
- SmartCraft™ System View available with twin gasoline engine applications
- · Optional fiberglass sport spoiler
- Integral swim platform with concealed stainless steel swim ladder and swim platform storage
- 12V Clarion® satellite-ready AM/FM single CD stereo with amplifier, six speakers and digital cockpit remote control
- · Engine hatch with electric lifting system
- · Floor storage with lighting and diamond plate flooring
- Lockable enclosed head area with molded fiberglass liner, sink with pullout sprayer, and medicine cabinet with mirror
- VacuFlush® head system
- Illuminated weatherproof electronic switch pads with ISO symbols
- · Standard cockpit cover
- · Carbon monoxide monitor standard
- Sea Ray Owners Club™ membership

SEA RAY® SPORT BOATS 2005

290 SUN SPORT

cm
m
m
m
kg
L



The Standard of Excellence™

290 Sun Sport® 2005

Features and Standard Equipment

HULL & DECK FEATURES

Anchor Chute w/Cleat, Anchor & Rope Bow & Stern Eyes, Stainless Steel Bow Rail, Stainless Steel w/Stanchions Cleats, Custom Sea Ray® 10" Thru-Bolted - Stainless

Drain Plug, Brass-Threaded - Garboard (2 w/Twin Engines)

Gel Coat, Arctic White Handrail, Stainless Steel - Transom Hatch, Deck Vent - Translucent w/Locks & Sky Screen Cover (20x20)

Light, Stern - Removable

Lights, Navigation - Stainless Steel Portlights, Stainless Steel (1 Opening) Resin, High-Performance Vinylester

Rub Rail, PVC w/Stainless Steel Insert Ski Tow Eye, Stainless Steel - Flush-Mount Storage, Anchor w/Stainless Steel Latch

Storage, Swim Platform w/Fiberglass Hatch Storage, Transom w/Doors

Thru-Hull Fittings, Stainless

Vent System, Engine Compartment - Integral Windshield, Tempered/Tinted Curved Glass w/Stainless Steel Top Frame, Walk-Thru & Stainless

Steel Supports Windshield Wiper - Starboard

Canvas (Sunbrella®):

Bimini Top w/Boot w/Stainless Steel Ball & Socket Hardware & Vertical Storage Cockpit Cover w/Canvas Storage Bag

Certifications:
Meets Applicable USCG & ABYC Standards
NMMA Certification
Mercury Installation Quality Certification – As a result
of achieving the Mercury Marine Installation Quality
Certified status, all MerCruiser-powered Sea Ray boats, registered on or after July 5, 2004, will come standard with a two-year Mercury limited engine warranty. Mercury Marine propulsion-installation certification program is a boating industry first.

COCKPIT FEATURES

Armrests, Integral

Beverage Holders (7), Stainless w/Rubber Insert Carpet Liner, Snap-In

Cooler, Carry-On w/Designated Storage Dash, Custom Soft-Touch w/Wood-Grain Accents Door, Cabin Entry (Sliding & Lockable) - Fiberglass w/Integral Steps

Door, Starboard Walk-Thru Transom

Floor Liner, Fiberglass w/Direct Overboard Drainage Glove Box, Helm

Grab Handles, Stainless Steel

Handrails, Stainless Steel

Hatch, Engine Compartment - Electrically Actuated Head, (VacuFlush®) Ice Chest, Insulated - Built-In Port

Lighting, Indirect
Outlet, 12V Accessory

Seating, Bucket (2) - w/Swivels, Flip-Up Thigh-Rise **Bolsters & Rotocast Shells**

Seating, Circular w/Fiberglass Storage Base & Sunpad Filler Cushions - Aft

Stereo, 12V AM/FM Single CD, Satellite-Ready & Digital Cockpit Remote Control (Clarion®) w/Amplifier & 6 Weatherproof Speakers

Storage, In-Floor w/Gas-Assisted Hatch, Lighting & Diamond Plate Flooring
Vinyl, Marine-Grade w/Mildew & UV Protection

Wet Bar w/Sink, Faucet, Stainless Steel Handrail, Trash Receptacle & Storage Cabinet w/Bottle Rack Below

CABIN FEATURES

Carbon Monoxide Monitor Carpet, Deep-Pile BCF - 44-Ounce Lighting, 12V Pillows, Accent

Galley:

Countertop, Molded Fiberglass w/Granite-Colored Gel Coat, Sink & Faucet Handrail, Stainless Steel Outlet, 12V Accessory Refrigerator, Dual-Voltage - 120V/12V

Storage, Upper & Lower Trash Receptacle - Under Step

Wood Interior Package - Cherry Wood

Formica® Cabinets

V-Berth:

Filler Cushions

Hanging Locker

Mirrored Rope Locker Bulkhead

Seating, V-Berth w/Storage Below - Converts to Bed Table, Dinette w/Designated Storage

Head:

Handrail, Stainless Steel

Head (VacuFlush®) Head, Enclosed - Full Fiberglass Storage, Medicine Cabinet

Vanity w/Sink & Faucet w/Pullout Sprayer

TECHNICAL

Helm:

Alarm, High-Water - Bilge Alarms, Engine - Oil & Water (Audible)

Compass Horn

Instrument Panel - High-Gloss Burl Shift & Throttle Lever w/Trim Switch & Ignition Cutout Switch (Dual Binnacle Controls w/Twin Engines) SmartCraft™ Diagnostics:

Instrumentation, Custom Sea Ray SmartCraft w/Low - Glare Blue Night Lighting & Chrome
Bezels (Includes: Tachometer, Speedometer, Fuel
Level, Oil Pressure, Trim, Water Temperature)
- SmartCraft System Tachometer (Includes: Depth,

Engine Alarms/Hourmeter, Fuel Consumption/ Usage, Trim Level, Troll Control)

Steering, Power-Assisted

Steering, Tilt Wheel

Steering Wheel, w/Integrated Vessel Control System™ (VCS) Switch Pads, Illuminated Weatherproof Electronic

w/ISO Symbols & Dimmer Control

Tilt & Trim, Power

Electrical Systems:

Battery Switch, Dual
Battery Trays w/Mounts
Breaker Panels, Waterproof - Electronic Interface
Modules (Helm & Engine Room)

Panel, DC Main Breaker

Wiring, Color-Coded w/Chafe Protection

Engine Compartment:
Bilge Pump, 12V Automatic High-Water
Bilge Pumps, 12V Automatic (1 Bilge, 1 Cabin, 1 Cockpit)

Blowers, 12V Bilge (2)

Fire Suppression System - Automatic w/Manual Pull

Gel-Coated Engine Compartment Insulated Engine Compartment

Lighting, 12V
Oil Filter - Remote

Fuel System:
Fuel Lines, USCG - Type A-1
Fuel Tank, Aluminum w/Electric Shutoff Valve &

Electric Sending Unit

Water System: Pressure Water System w/12V Pump Shower, Transom Pullout Sprayer Water Tank (24-Gallon)

Waste System:

Head System (VacuFlush)
Holding Tank w/Dockside Pump-Out (20-Gallon)
Sump Box w/Pump - Automatic

Underwater Gear:

Propeller, Stainless Steel Trim Tabs, Hydraulic

STANDARD PROPULSION

MX6.2 MPI Bravo® III MCM Stern Drive (320 hp - 239 kW)

Propeller, Stainless Steel
Oil Filter - Remote

Options/Accessories

OPTIONAL PROPULSION

Gasoline Stern Drives:

496 Magnum[®] Bravo III MCM* w/Corsa™ Exhaust

System (375 hp - 280 kW)

496 Magnum HO Bravo III MCM* w/Corsa™ Exhaust System (425 hp - 317 kW)

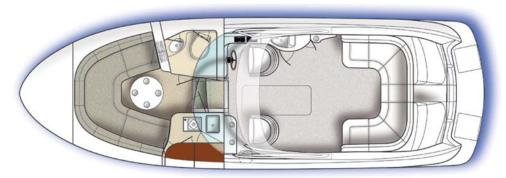
Twin Gasoline Stern Drives:

T-5.0 MPI Bravo I MCM* (T-260 hp - 194 kW) T-350 Magnum MPI Bravo I MCM* w/Corsa™ Exhaust System (T-300 hp - 224 kW) T-MX6.2 MPI Bravo I MCM* w/Corsa™ Exhaust

System (T-320 hp - 239 kW)

Twin Diesel Stern Drives:
T-Volvo KAD 32P/DP (T-157 hp - 117 kW)
T-Volvo D3-160 DP (T-163 hp - 120 kW)
*Fuel-Injected Engines Std. w/Stainless Steel

Propeller & Remote Oil Filter



OPTIONAL PACKAGES

Optional Seating Plan A: Seating, Bucket (2) - w/Swivels, Flip-Up Thigh-Rise Bolsters, & Rotocast Shells - Slider on Helm Seating, Port/Aft Circular w/Fiberglass Storage Base Sun Pad, Aft (Gas-Assisted) w/Fiberglass Storage Base

Wet Bar w/Sink, Faucet, Stainless Steel Handrail, Trash Receptacle, & Storage Cabinet w/Bottle Rack Below

Optional Seating Plan B:

Seating, Double Helm w/Flip-Up Thigh-Rise Bolster, & Fiberglass Storage Base

Seating, Back-to-Back Lounger - Adjustable w/Flip-Up Thigh-Rise Bolster, & Fiberglass Storage Base - Port

Seating, Circular w/Fiberglass Storage Base & Sun Pad Filler Cushions - Aft

Wet Bar w/Sink, Faucet, Cooler, Stainless Steel Beverage Holders, Stainless Steel Handrail, Trash Receptacle, & Storage Cabinet w/Bottle Rack Below

Preferred Option Group w/Canvas Package:

Battery Charger/Converter, 120V/60 Cycle Canvas, Aft Curtain w/Bungee Straps

Canvas, Front Curtains

Canvas, Side Curtains Carpet Runners, Interior (Sunbrella®)

Microwave, 120V

Shore Power w/50' Cord, Adapter & Main Distribution Panel, 120V

VHF Radio (Raymarine® 215) w/4' Fiberglass Antenna & Stainless Steel Ratchet Mount

SmartCraft™ System View: (Replaces System Monitor - Only Available w/Twin Gasoline Engine Applications): Instrumentation, Custom Sea Ray SmartCraft w/Low-

Glare Blue Night Lighting & Chrome Bezels (Includes: Tachometer & Speedometer) SmartCraft System View (Includes: Air & Water Temperature, Combined Fuel Flow/Range, Depth, Engine Alarms/Hourmeters, Engine Synchronizer, GPS Interface, System Maintenance Records)

INDIVIDUAL OPTIONS

Air Conditioning/Heating: 120V/60 Cycle (9,000 BTU) (Shore Power Must Also Be Ordered) Battery Charger/Converter, 120V/60 Cýcle (Shore Power Must Also Be Ordered) Battery Switch, Dual w/Second Battery Tray
Bow Rail, High Profile (In Lieu of Std. Low Profile)

CD Changer, 6-Disc Graphics, Two-Tone Gel Coat (Black, Green, Blue, Pewter)

Gray Water System

Macerator w/Seacock Interlock System

Refrigerator, Cockpit - 12V (Only Available w/Optional Seating Plan B)

Shore Power w/50' Cord, Adapter & Main

Distribution Panel, 120V Sirius® Satellite; Receiver w/Antenna

Sport Spoiler, Molded Fiberglass (Seamless) w/Overhead Lighting Spotlight, 5" Remote-Controlled

Stereo, Premium Cockpit Sound System w/6-Disc CD Changer, Upgraded Component Speakers,

Amplifiers, Subwoofer & Transom Stereo Remote Stereo, Ultimate Cockpit Sound System w/6-Disc CD

Changer, Upgraded Component Speakers,
Amplifiers, Subwoofer, Transom Stereo Remote &

Transom Storage Features

Swim Platform, Extended

TV/DVD Combo, 9" (Dual-Voltage - 120V/12V) (Sport

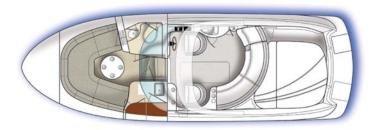
Spoiler Must Also Be Ordered)
VHF Radio (Raymarine 215) w/4' Fiberglass Antenna
& Stainless Steel Ratchet Mount

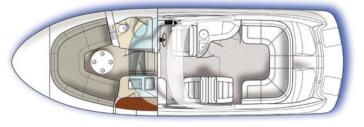
Water Heater w/Exchanger (Shore Power Must Also Be Ordered)

Windlass, Rope/Chain w/Foot Switches

Storage Cradle CE Option

NOTE: Boats which are ordered with 220V/50 Cycle Electrical Systems will be installed with the appropriate appliances in the corresponding voltage.





290 Sun Sport®

Brand new inside and out! This stunning 290 Sun Sport is an all-new, built-from-scratch boat made with the craftsmanship and integrity only Sea Ray can provide. Powered by a 320 hp MX6.2L MPI Bravo® III MCM stern drive, this champion is available in three different cockpit configurations, each with the very latest in designer décor. Nowhere else will you find a beauty this bold.



This commanding helm comes fully equipped with a full array of custom SmartCraft™ instruments including illuminated weatherproof electronic switch pads with ISO symbols and tilt steering wheel with integrated Vessel Control System™ (VCS).



Optional Seating Plan BCockpit seating features a convenient back-to-back lounger on the port side and a large wet bar with a 12V refrigerator option for beverages. This makes for convenient entertaining in the cockpit.



Standard integral swim platform features built-in cooler while optional extended swim platform includes concealed, stainless steel ladder with integrated grab handle.



Gourmet galley includes granite-colored countertop, dual-voltage refrigerator, and cherry wood-tone cabinets.



Enjoy a quiet meal in this luxuriously appointed V-berth dining area.



Designer touches include rich fabrics and tasteful patterns in this V-berth area that converts to a comfortable bed.

Sea Ray Boats, 2600 Sea Ray Blvd., Knoxville, TN 37914. For information call 1-800-SRBOATS or fax 1-636-326-3282. Internet address: http://www.searay.com

Note: Not all accessories shown in pictures or described herein are standard equipment or even available as options. Options and features are subject to change without
notice. Not all model year boats may contain all the features or meet the specifications described herein. Confirm availability of all accessories and equipment with an
authorized Sea Ray dealer prior to purchase. Printed in the U.S.A. July 2004 ©Sea Ray Boats.











