

FEATURES

- Fiberglass sport spoiler with overhead lighting and stainless steel grab rails.
- 12V AM/FM single CD with six-disc changer, eight speakers and cockpit remote control.

SEA RAY SPORT YACHTS 2003

360 SUNDANCER®

Overall length		
w/std. swim platform	39'0"	11.89 m
Beam	12'6"	3.81 m
Draft (Inboards)	37"	94 cm
Dry weight	18,500 lbs	8,392 kg
Fuel capacity	250 gal	946.2 L
Water capacity	55 gal	208.2 L
Holding tank	35 gal	132.5 L
Dead rise	21°	21°



) Sundancer

2003

Features and Standard Equipment

HULL & DECK FEATURES

Bottom Paint

Bow Rail, Stainless Steel w/Welded Stanchions Cleats, Custom Sea Ray® Thru-Bolted -

Stainless Steel (8)

Color Schemes (Blue, Green, Black/Gold)

Deck Fill Plates, Stainless Steel Drain Plug, Brass-Threaded - Garboard

Gel-Coat, Arctic White

Graphics, Striping

Handrails, 316 Stainless Steel

Hatch, Deck Vent - Translucent w/Locks &

Sky Screen Cover (20x20)

Light, Stern

Lights, Navigation

Portlights, Stainless Steel (4 Opening)

Resin, High-Performance Vinylester

Rub Rail, PVC w/Stainless Steel Insert

Skylights, Circular - Salon (3)

Swim Platform, Extended

w/Concealed Stainless Steel Three-Step

Swim Ladder w/Integral Grab Handle

Thru-Hull Fittings, Color-Coordinated

Toe Rail, Molded Fiberglass - Deck

Vent System, Engine Room - Integral

Windshield, Tempered/Tinted Curved Glass w/Stainless Steel Frame, Electric Front Vent &

Stainless Steel Supports

Windshield Washer System

Windshield Wipers

Canvas (Sunbrella®):

Aft Curtain

Aft Sunshade

Bimini Top w/Boot & Vertical Storage

Canvas Storage Bag

Front Curtains

Side Curtains

Windlass System:

Anchor, Galvanized

Anchor Chute, Stainless Steel

Anchor Rope/Chain Storage w/Hatch

Windlass, Rope/Chain w/Foot Switches (Lofrans Progress I)

Certifications:

Meets Applicable USCG & ABYC Standards NMMA Certification

COCKPIT FEATURES

Beverage Holders (10)

Carpet Liner, Snap-In

Door, Cabin Entry - Acrylic

Door, Transom - Acrylic

Floor Liner, Fiberglass - Self-Bailing

Handrails, 316 Stainless Steel

Hatch, Engine Room - Electrically Actuated Ice Chest, Insulated - Built-In

Icemaker, 120V

Lighting, Indirect Outlet, 12V Accessory

Outlet, 120V GFI Protected

Seating, Aft Bench (Removable)

Seating, Aft-Facing

w/Molded Fiberglass Storage Base

Seating, Companion Bench

w/Molded Fiberglass Storage Base

Seating, Helm - Bucket w/Flip-Up Thigh-Rise Bolster, Armrests & Heavy-Duty Pedestal w/Slide, Swivel & Pneumatic Vertical

Adjustment

Sport Spoiler, Molded Fiberglass (Seamless) w/Overhead Lighting & Stainless Steel

Grab Rails

Steps, Boarding - Molded-In

Storage, Side Panels

Table, Cockpit w/Sun Pad Filler Cushions

Wet Bar w/Sink, Faucet, Stainless Steel Handrail,

Trash Receptacle & Storage Cabinet

CABIN FEATURES

Carbon Monoxide Monitor

Carpet, Deep-Pile BCF - 44-Ounce

Carpet Runners, Interior (Sunbrella®)

Curtains & Drape Trim

Handrails, Elliptical Stainless Steel

Interior Finish - Blossom Cherry

(also available in Natural Maple)

Lighting, 12V Halogen Outlet, 12V Accessory

Outlets, 120V GFI Protected

Pillows, Accent

Polished Chrome Outlet & Switch Plates

Stereo, 12V AM/FM Single CD w/6-Disc CD

Changer, Amplifier, Subwoofer, Speakers (8),

Digital Cockpit Remote Control &

Speaker Selector Switches (Clarion®) Storage, In-Floor

TV/VCR/Radio Combo, 13"

120V w/Remote, Coax Outlet &

Gain Control Panel

Salon:

Lighting, 12V Indirect

Seating, Crescent-Shaped Sofa w/Storage Below -

Converts to Bed

Storage, Gunwale Cabinet

Table, Salon w/Designated Storage

Galley:

Countertop, Molded Fiberglass

w/Granite-Colored Gel-Coat, Sink, Single-Lever

Grohe® Faucet & Corian® Sink Cover Handrail, Stainless Steel

Microwave, 120V

Power Vent, 12V

Refrigerator/Freezer - Dual-Voltage - 120V/12V

Storage, Upper & Lower w/Designated Plate

Storage & Cutlery Insert

Stove, 120V Recessed Two-Burner

w/Corian® Cover

Trash Receptacle

Forward Stateroom:

Berth, Full-Size (Island-Style)

w/Innerspring Mattress

Door, Privacy - Sliding Pocket

Hanging Locker w/Full-Length Mirrored Door -Port

Hanging Locker w/Mirrored Door - Starboard

Mirrored Rope Locker Bulkhead

Storage, Gunwale Cabinets TV/VCR/Radio Combo, 13"

120V w/Remote & Coax Outlet

Mid-Stateroom:

Curtain, Privacy w/Dedicated Storage

Mirrored Bulkhead - Aft

Portlights, Stainless Steel (1 - Opening) Seating, Conversation Pit - Converts to

Double Berth w/Slide-Out Base Storage, Cabinets

Head/Shower: Door, Privacy - Access from Salon

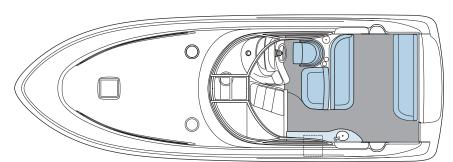
Head (VacuFlush®) Head, Enclosed - Full Fiberglass w/Shower &

Curved Acrylic Doors

Power Vent, 12V

Storage, Medicine Cabinet w/Mirrored Door Vanity w/Sink, Faucet & Storage Below

NOTE: Boats which are ordered with 220V/50 Cycle Electrical Systems will be installed with the appropriate appliances in the corresponding voltage.



TECHNICAL

Control Station:

Alarms, Engine - Oil, Water & Transmission Oil Alarms, High-Water - Bilge

Emergency Start System - Engines

Gel-Coated Dash - Tan

Horns (Concealed) - Dual Trumpet Panels, Instrument - High-Gloss Burl

Panels, Switch (Backlit) - High-Gloss Burl

Shift & Throttle Controls w/Gold Knobs

SmartCraft[™] Diagnostics:

Instrumentation, Custom Sea Ray® SmartCraft 4-in-1 Multigauges (2) w/Low-Glare Blue Night Lighting & Chrome Bezels (Includes: Fuel Level, Oil Pressure, Voltmeter, Water Temperature)

SmartCraft System View (Includes: Air & Water Temperature, Combined Fuel Flow/ Range, Depth, Engine Alarms/Hourmeters, Engine Synchronizer, GPS Interface,

System Maintenance Records) Spotlight, 5" Remote-Controlled

Steering, Hydraulic

Steering, Tilt Wheel

Steering Wheel, Wood-Accent

Switches, Illuminated Weatherproof Rockers & Dimmer Control

Systems Monitor, Digital LCD - for Engine Diagnostics & Pump Monitoring

Electronics:

Electronics Circuit w/Ground Plate, 50 Amp/12V GPS (Raymarine RayNav 300 GPS) w/WAAS Differential Sensor

VHF Radio (Raymarine 230) w/Remote Speaker, 8' Fiberglass Antenna & Stainless Steel Ratchet Mount

Electrical Systems:

Batteries (4) w/Trays, Battery Overcurrent Protection & Mounts Battery Charger/Converter, 120V/40 Amp/12V

Isolators, Galvanic (2)

Panel, DC Main Breaker

Panel, Main Distribution - AC

Panel, Main Distribution - DC

Shore Power, Dual 30 Amp/120V/60 Cycle

w/50' Cords & Adapters

TV/Phone Inlet w/TV Antenna, TV Shore Cord &

Phone Shore Cord

Wiring, Color-Coded w/Chafe Protection

Generator:

Remote Start w/Muffler, Freshwater Cooling, Fuel Filter, Seacock & Seawater Strainer 120V/60 Cycle 7.0 kW Gas

(Generator manufacturer and size may vary due to product availability.)

Air Conditioning/Heating:

Zone-Controlled Reverse-Cycle System (16,000 BTU)

Custom Integral Vent System

Engine Room:

Bilge Pump, 12V Automatic Bilge Pumps, 12V Automatic High-Water (1 Bilge, 1 Cabin) Blowers, 12V Bilge (2) Exhaust, Underwater - Patented

Fire Suppression System - Automatic w/Manual Pull

Gel-Coated Engine Room, Oyster Insulation, Engine Room - 2" w/Vinyl Barrier Lighting, 12V

Steps, Engine Room Access - Diamond Plate

Fuel System:

Fuel Filters, Remote - Diesel (Racor®) Fuel Lines, USCG - Type A-1 Fuel Tanks, Aluminum w/Electric Shutoff Valves & Electric Sending Units

Water System:

Freshwater Washdown Spigot - Transom Pressure Water System w/12V Pump Shower, Cockpit - Hot & Cold Water Heater, 120V (6-Gallon) Water Inlet, Dockside Water Tank (55-Gallon)

Waste Systems:

Head System (VacuFlush®) Holding Tank Level Indicators - MDP & Head Holding Tank w/Dockside Pump-Out (35-Gallon) Sump Box w/Pump - Automatic

Underwater Gear:

Bonding System w/Zinc Hull Plate Propeller Shafts, 1 1/2" Stainless Steel (2) -Aquamet 19 Propellers, Nibral 4-Blade Cup Rudders, Manganese-Bronze w/Stainless Steel Posts Seacocks on all Underwater Fittings Seawater Strainers Shaft Logs, Dripless w/Extra Seal Carrier Kit Struts, Manganese-Bronze Trim Tabs, Hydraulic

STANDARD PROPULSION

T-VD-8.1 S Horizon MerCruiser® Gasoline V-Drives (T-370 hp - 276 kW)

Options/Accessories

OPTIONAL PROPULSION Twin Diesel V-Drives:

T-VD-Volvo KAMD 300 EDC (T-271 hp - 202 kW) T-VD-Yanmar 6LP-STP (T-306 hp - 228 kW)

(SmartCraft Systems N/A on Diesel Engine Applications.)

GENERATOR OPTIONS

Includes Remote Start w/Muffler, Freshwater Cooling, Fuel Filter, Seacock & Seawater Strainer

220V/50 Cycle (Int'l) 5.0 kW Gas 120V/60 Cycle 7.6 kW Diesel 220V/50 Cycle (Int'l)

5.7 kW Diesel

(Generator manufacturer and size may vary due to product availability.)

RAYMARINE ELECTRONICS OPTIONS

Autopilot (Raypilot ST-7001+) Chartplotter, 425 LCD Radar, RL70CRC Plus w/Built-In Raychart & GPS (7" Color LCD w/4 kW Open Array)

INDIVIDUAL OPTIONS

Bow Thruster Canvas, Black (in lieu of Std. Colors) Canvas, Dash Cover Gray Water System

Macerator w/Seacock Interlock System Refrigerator, 120V/60 Cycle - Cockpit (in lieu of Std. Icemaker)

Rod Holders (2)

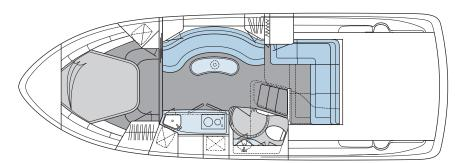
Sea Ray® Navigator, 10.4" PC Chartplotter w/Sunlight Viewable Touch Screen LCD

Sun Pad w/Stainless Steel Deck Runners -Forward Deck

Synchronizer, Engines (w/Gas or Diesel) Vacuum System, Central - 120V/60 Cycle (Beam®) Windlass, All-Chain (in lieu of Std. Rope/Chain) (Lofrans Progress I)

CE Option

NOTE: Boats which are ordered with 220V/50 Cycle Electrical Systems will be installed with the appropriate appliances in the corresponding voltage.



Cabin Layout



For a virtual reality tour of this boat visit www.searay.com

360 Sundancer®

For those who have always dreamed of owning a Sea Ray Sport Yacht, the dream is now within reach. The 360 Sundancer offers plenty of seating for your friends. Her cabin sleeps six. She has a full galley, two TV/VCR/radio combos, a wet bar and a quiet step-down conversation area that converts to a private stateroom. And her twin VD-8.1 S Horizon MerCruiser® gasoline V-drives give you the power to go as far as your dream will

2003



The captain has a bucket seat with flip-up thigh-rise bolster. The control station features custom Sea Ray SmartCraft™ instrumentation, illuminated weatherproof rockers and dimmer control, and a wood-accent tilt steering wheel with hydraulic steering.




For dining or games, add the table between the aft cockpit seats. Lower the table, pile on the custom cushions from their dedicated storage compartment, and the entire area becomes a large sun pad. The wet bar has a sink and icemaker as well as a built-in insulated ice chest, trash receptacle and large storage cabinet.



A faux granite countertop with sink and Grohe® faucet, recessed two-burner stove, refrigerator/freezer and microwave complete the galley.



The private head compartment is easily accessible from topsides as well as belowdecks. It features a full fiberglass shower with curved acrylic doors, a vanity with sink and storage, a medicine cabinet and a VacuFlush® head.



take you.

The step-down conversation area converts to a private stateroom with double berth and privacy curtain.



The salon has a beautiful crescent sofa that converts to a double bed. Electronic entertainment is available via the TV/VCR/radio combo and the Clarion® stereo with six-disc CD changer, amplifier, subwoofer, eight speakers and digital cockpit remote control.

Sea Ray Boats, Inc., 2600 Sea Ray Blvd., Knoxville, TN 37914. For information call 1-800-SRBOATS or fax 1-865-213-7878. Internet address: http://www.searay.com

Note: Not all accessories shown in pictures or described herein are standard equipment or even available as options. Options and features are subject to change without notice.

Not all model year boats may contain all the features or meet the specifications described herein. Confirm availability of all accessories and equipment with an authorized

Sea Ray dealer prior to purchase. Printed in the U.S.A. August 2002 © Sea Ray Boats, Inc. MRP#1691443









