

FEATURES

- Optional recessed forward deck sun pad.
- Molded fiberglass deck access steps.
- Integral hull vent system.
- U-shaped cockpit seating with electrically actuated retractable sun pad.

SEA RAY SPORT YACHTS 2003

460 SUNDANCER®		
Overall length w/bow pulpit & std. swim platform	51' 4"	15.65 m
Beam	14'8"	4.47 m
Draft (Inboards)	43"	109.2 cm
Dry weight	28,000 lbs	12,701 kg
Fuel capacity	400 gal	1,514 L
Water capacity	100 gal	378.5 L
Holding tank	60 gal	227.1 L
Dead rise	15°	15°



460 Sundancer[®]

Features and Standard Equipment

HULL & DECK FEATURES

Bottom Paint Bow Pulpit, Integral Bow Rail, 316 Stainless Steel w/Welded Stanchions Cleats, Custom Sea Ray® Thru-Bolted - Stainless Steel (8) Color Schemes (Blue, Green, Black/Gold) Deck Fill Plates, Stainless Steel Deck Rails, 316 Stainless Steel Foam-Filled Under Floor Areas Gel-Coat, Arctic White Graphics, Striping Handrails, 316 Stainless Steel Hatches, Deck Vent - Translucent w/Locks & Sky Screen Covers (2 - 20x20) Light, Stern Lights, Navigation - Stainless Steel Portlights, Stainless Steel (4 Fixed, 7 Opening) Resin, High-Performance Vinylester Rub Rail, PVC w/Stainless Steel Insert Storage, Transom Wall - Fenders & Gear Stringer System, Fiberglass Hatman Swim Platform, Extended w/Concealed Stainless Steel Three-Step Swim Ladder w/Integral Grab Handle Thru-Hull Fittings, Color-Coordinated Toe Rail, Molded Fiberglass - Deck Vent System, Engine Room - Integral Windshield, Tempered/Tinted Curved Glass w/Stainless Steel Frame, Electric Front Vent &

Stainless Steel Supports Windshield Washer System w/Stainless Steel Nozzles Windshield Wipers

Canvas (Sunbrella[®]):

Aft Curtain Canvas Storage Bag Hardtop Enclosure

Windlass System:

Anchor, Galvanized Anchor Chute, Stainless Steel Anchor Rope/Chain Storage w/Hatch Anchor Washdown Spigot w/Hose Windlass, Rope/Chain w/Foot Switches (Lofrans Progress I)

Certifications:

Meets Applicable USCG & ABYC Standards NMMA Certification

COCKPIT FEATURES

Beverage Holders (6) Carpet Liner, Snap-In Door, Cabin Entry (Sliding & Lockable) - Acrylic Door, Transom Floor Liner, Fiberglass - Self-Bailing Hardtop, Fiberglass w/Stainless Steel Grab Rails & Overhead Lighting Hatch, Engine Service - Gas-Assisted Ice Bucket, Insulated - Built-In Icemaker, 120V Lighting, Indirect Outlet, 12V Accessory Outlet, 120V GFI Protected Seating, Companion Bench w/Molded Fiberglass Storage Base & Euro-Style Backrest Seating, Helm - Custom Euro-Style w/Flip-Up Thigh-Rise Bolster, Armrests & Heavy-Duty Pedestal w/Slide, Swivel & Pneumatic Vertical Adjustment Seating, U-Shaped w/Electrically Actuated Retractable Sun Pad - Aft Ship's Bell Steps, Molded Deck Access Stereo, 12V AM/FM Single CD w/6-Disc CD Changer, Amplifier, Subwoofer, Waterproof Speakers (4) & Digital Cockpit Remote Control (Clarion®) Storage, Side Panels Table, Cockpit - Hi-Lo Fiberglass Wet Bar w/Sink, Faucet, Stainless Steel Handrail, Trash Receptacle & Storage Cabinet - Port

CABIN FEATURES

Carbon Monoxide Monitors Carpet, Deep-Pile BCF - 44-Ounce Carpet Runners, Interior (Sunbrella*) Handrails, Elliptical Stainless Steel Interior Finish - Blossom Cherry (also available in Natural Maple) Lighting, 12V Halogen Lighting, 12V Halogen Outlet, 12V Accessory Outlets, 120V GFI Protected Outlets, Phone Pillows, Accent Polished Chrome Outlet & Switch Plates Shades, Fabric Day/Night w/Drape Trim Storage, In-Floor Wood Trim, Handcrafted

Salon:

- Mirror, Wall Accent Seating, Inclining Chair (Ultraleather HPTM) Seating, Sofa w/Electrically Operated Slide-Out Bed
- (Ultraleather HP™) Stereo, 12V Double Din AM/FM Digital Cassette & Single CD w/6-Disc CD Changer,Amplifier &
- Speakers (4) (Clarion®)
- Storage, Gunwale Cabinets Upper
- Table, Salon (Movable) Hi-Lo w/Stools TV/VCR/Radio Combo, 20" w/Remote, Coax Outlet & Gain Control Panel

Galley:

Coffeemaker, 120V (Spacemaker™) Countertop, Molded Fiberglass w/Granite-Colored Gel-Coat, Sink, Single-Lever Grohe® Faucet & Corian® Sink Cover Microwave/Convection Oven, 120V Power Vent, 12V Refrigerator/Freezer, Upright - Dual-Voltage - 120V/12V (Concealed) Storage, Bottle Storage, Drawers w/Cutlery Insert Storage, Lower Cabinet w/Slide-Out Tray Storage, Upper & Lower w/Designated Plate & Glass Storage Stove, 240V Recessed Three-Burner w/Corian® Cover Trash Receptacle w/Chute & Corian® Cover Forward Stateroom: Bed, Full-Size w/Innerspring Mattress, Pillows, Sheets, Coordinated Spread, Drawers & Storage Below w/Gas-Assisted Hatch Door, Privacy - Sliding Pocket w/Full-Length Mirror Hanging Locker w/Light & Beveled Mirror Door Starboard Hanging Locker w/Shelves, Light & Beveled Mirror Door - Port Mirrored Rope Locker Bulkhead

Storage, Side Shelves TV/VCR/Radio Combo, 13" - 120V

w/Remote & Coax Outlet Vanity w/Storage & Stool - Starboard

Forward Head/Shower:

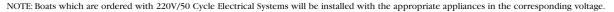
Clothes Hook Door, Privacy - Access from Forward Stateroom Door, Privacy - Access from Salon Handrails, Elliptical Stainless Steel Head w/Fiberglass Settee Lid (VacuFlush*) Power Vent, 12V Shower w/Seat, Adjustable Shower Wand & Circular Acrylic Door Storage, Medicine Cabinet - Mirrored Vanity w/Corian* Countertop, Sink, Grohe* Faucet & Storage Below

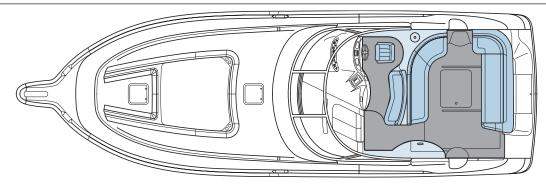
Mid-Stateroom:

Door, Privacy - Sliding Pocket Hanging Locker, Cedar-Lined w/Light & Beveled Mirror Door Mirrored Bulkhead - Aft Portlights, Stainless Steel (2 - Opening) Seating, Conversation Pit w/Slide-Out Base Storage, Cabinets & Drawers TV/VCR/Radio Combo, 13" - 120V w/Remote & Coax Outlet

Mid-Stateroom Head/Shower:

Clothes Hook Curtain, Shower Door, Privacy - Access from Mid-Stateroom Handrail, Elliptical Stainless Steel Head w/Fiberglass Settee Lid (VacuFlush*) Power Vent, 12V Storage, Medicine Cabinet Vanity w/Corian* Countertop, Sink, Faucet w/Pullout Shower Sprayer & Storage Below





Cockpit Layout

TECHNICAL

Control Station: Alarms, Engine - Oil, Water & Transmission Oil Alarms, High-Water - Bilge Compass Emergency Start System - Engines Gel-Coated Dash - Tan Horn, Air (Concealed) - Dual Trumpet Panel, Instrument - High-Gloss Burl Panel, Switch (Backlit) - High-Gloss Burl Shift & Throttle Controls w/Gold Knobs SmartCraft[™] Diagnostics: Instrumentation, Custom Sea Ray® SmartCraft 4-in-1 Multigauges (2) w/Low-Glare Blue Night Lighting & Chrome Bezels (Includes: Fuel Level, Oil Pressure, Voltmeter, Water Temperature)

- SmartCraft System View (Includes: Air & Water Temperature, Combined Fuel Flow/ Range, Depth, Engine Alarms/Hourmeters, Engine Synchronizer, GPS Interface, System Maintenance Records)
- Spotlight w/Dual Halogen Bulbs Remote-Controlled (ACR®)
- Steering, Hydraulic

Steering, Tilt Wheel

- Steering Wheel, Wood-Accent Switches, Illuminated Weatherproof Rockers & Dimmer Control
- Systems Monitor, Digital LCD for Engine Diagnostics & Pump Monitoring
- **Electronics:**
- Electronics Circuit w/Ground Plate, 50 Amp/12V GPS (Raymarine RayNav 300 GPS)
- w/WAAS Differential Sensor
- VHF Radio (Raymarine 230) w/Remote Speaker & 8' Fiberglass Antenna

Electrical Systems:

Batteries, 8-D w/Boxes (2) & Group 27 for Genset (1) Battery Charger/Converter, 120V/50 Amp/12V Battery Charger Overcurrent Protection Isolators, Galvanic (2) Panel, Circuit Breaker - Remote Panel, DC Main Breaker Panel, Main Distribution - AC Panel, Main Distribution - DC

- Panel, Remote Generator
- Shore Power, Cablemaster (Glendinning) 50 Amp/240V/60 Cycle w/75' Cord & Wireless Remote
- (Glendinning Cablemaster is not available
- w/220V/50 Cycle) Transformers, Shore Power Isolation -
- 50 Amp/120V/60 Cycle
- TV/Phone Inlet w/TV Antenna, TV Shore Cord & Phone Shore Cord Wiring, Color-Coded w/Chafe Protection

Generator:

Remote Start w/Muffler, Freshwater Cooling, Fuel Filter, Seacock & Seawater Strainer

120V/60 Cvcle

8.0 kW Diesel

(Generator manufacturer and size may vary due to product availability.

Air Conditioning/Heating:

Zone-Controlled Reverse-Cycle System (25.000 BTU) Custom Integral Vent System Engine Room: Bilge Pumps, 12V Automatic (2)

Bilge Pumps, 12V Automatic High-Water (1 Bilge, 1 Cabin) Blowers, 12V Bilge (2) Engine Drip Sumps Exhaust, Underwater - Patented Fire Suppression System - Automatic w/Manual Pull Freshwater Cooling Gel-Coated Engine Room, Oyster Insulation, Engine Room - 2" w/Vinyl Barrier Ladder, Stainless Steel - Removable Lighting, 12V Oil Changer System - Engines, Transmissions & Generator

Synchronizer, Engines

Fuel System:

Crossover Fuel System Fuel Filters (3) (Racor[®]) (2) 75-900MA (Dual) for Engines (1) 500MA for Generator Fuel Lines, USCG - Type A-1 Fuel Tanks, Aluminum w/Anti-Siphon Valves & Electric Sending Units (2)

Water System:

Freshwater Washdown Spigot Pressure Water System w/Dual 12V Pumps Shower, Cockpit - Hot & Cold Water Heater, 240V (8.5-Gallon) Water Inlet, Dockside Water Tank (100-Gallon)

Waste Systems:

Central Drain System Head System (VacuFlush®) Holding Tank Level Indicators - MDP & Heads Holding Tank w/Dockside Pump-Out (60-Gallon) Sump Box w/Pumps - Automatic

Underwater Gear:

Bonding System w/Zinc Hull Plate Propeller Shafts, 2" Stainless Steel (2) - Aquamet 22 Propellers, Nibral 4-Blade Cup Rudders, Manganese-Bronze w/Stainless Steel Posts Seacocks on all Underwater Fittings Shaft Logs, Dripless w/Extra Seal Carrier Kit

STANDARD PROPULSION T-VD-Cummins® 480CE Diesel V-Drives (T-446 hp - 333 kW)

Options/Accessories

OPTIONAL PROPULSION

Twin Diesel V-Drives: T-VD-Volvo TAMD 74P EDC (T-460 hp - 343 kW)

(SmartCraft Systems N/A on Volvo Engine Applications.)

GENERATOR OPTION

Includes Remote Start w/Muffler, Freshwater Cooling, Fuel Filter, Seacock & Seawater Strainer 220V/50 Cycle (Int'l) 6.0 kW Diesel (Generator manufacturer and size may vary due to

product availability.)

RAYMARINE ELECTRONICS OPTIONS

Autopilot (Raypilot ST-7001+) Radar, RL80C Plus w/Open Array Radar, RL80CRC Plus w/Built-In Raychart & GPS (10" Color LCD w/4 kW Open Array)

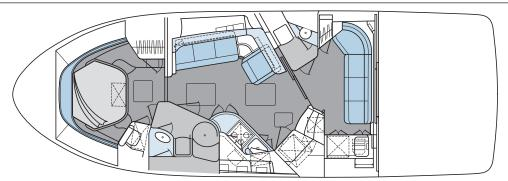
INDIVIDUAL OPTIONS

Air Conditioning/Heating - Cockpit (16,000 BTU) Bow Thruster Canvas, Black (in lieu of Std. Colors) Canvas, Dash Cover DSS Satellite TV System Flooring, Wood - Galley Generator Sound Shield Gray Water System Macerator w/Seacock Interlock System Propellers, Spare w/Holders (Pair) Refrigerator, Cockpit - Dual-Voltage (120V/12V) (in lieu of Std. Icemaker) Rod Holders (2) Sea Ray® Navigator, 10.4" PC Chartplotter w/Sunlight Viewable Touch Screen LCD Stereo, Bose® Lifestyle 35/DVD w/Acoustimass - Forward Stateroom Sun Pad, Forward Deck - Recessed Swim Platform, Hydraulic Marine Lift Transformer, Shore Power Isolation Boost -50 Amp/240V/60 Cycle TV, LCD Flat Screen w/DVD - Salon Vacuum System, Central - 120V/60 Cycle (Beam®) Washer/Dryer Combo, 120V Windlass, All-Chain (in lieu of Std. Rope/Chain) (Lofrans Progress I) CE Option



For a virtual reality tour of this boat visit www.searay.com

NOTE: Boats which are ordered with 220V/50 Cycle Electrical Systems will be installed with the appropriate appliances in the corresponding voltage.



Cabin Layout

Seawater Strainers

Struts, Manganese-Bronze Trim Tabs, Hydraulic

460 Sundancer[®]



For those who like to sunbathe the aft bench seat converts conveniently to a sun pad by the push of a button.



When you yearn for solitude, a sliding privacy door with full-length mirror can close off the forward master stateroom. The full-size pedestal bed with innerspring mattress has large storage bins underneath. There's also a vanity with storage and hanging lockers with beveled mirrored doors.



A tasteful lighting scheme, handcrafted wood finishes and custom drapes add elegance to a spacious cabin. The salon sofa converts into a sleeper, and there is room for an optional washer/dryer.



The large galley is fully equipped for hungry seafarers, with a three-burner stove, microwave, refrigerator/freezer, and coffeemaker.

The closer you look, the more you find to like about the 460 Sundancer. To begin with, she's easy-handling and superbly seaworthy. Go below, and you find a luxurious interior with two private staterooms, two full heads and room to sleep many friends. Not only that, but two big Cummins[®] lurk in the engine compartment. No doubt about it, the 460 Sundancer is a sport yacht that goes to the head of the class.



The mid-stateroom features a convertible sofa/sleeper so that it serves as a conversation area during the day and private sleeping quarters at night. It has its own color TV/VCR/radio combo, and a sliding pocket door ensures privacy.



The luxurious helm area pampers the captain with a custom slide/swivel seat with armrests, Euro-style companion bench seat, wood-accent steering wheel and a full array of instrumentation including Raymarine electronics.

Sea Ray Boats, Inc., 2600 Sea Ray Blvd., Knoxville, TN 37914. For information call 1-800-SRBOATS or fax 1-865-213-7878. Internet address: http://www.searay.com Note: Not all accessories shown in pictures or described herein are standard equipment or even available as options. Options and features are subject to change without notice. Not all model year boats may contain all the features or meet the specifications described herein. Confirm availability of all accessories and equipment with an authorized Sea Ray dealer prior to purchase. Printed in the U.S.A.August 2002 © Sea Ray Boats, Inc. MRP#1691450









